

Art Series Concrete

MOKAY® Concrete Art, an innovative coating system meticulously crafted to deliver stunning artistic concrete finishes® With its unique features and versatility, MOKAY® Concrete Art aligns seamlessly with contemporary design concepts, offering a spectrum of options ranging from artistic to natural and classic finishes.

One of the key advantages of MOKAY® Concrete Art is its user-friendly application process. It has been meticulously designed to be easily applied, making it an ideal choice for both home and DIY projects.

Our commitment to convenience ensures that you can effortlessly transform your space and achieve professional-looking results without the hassle.

At MOKAY® Malaysia, we don't just offer products; we provide comprehensive solutions. MOKAY® Concrete Art is a testament to our dedication to delivering high-quality architectural solutions that meet all your design needs.

Experience the beauty and versatility of MOKAY® Concrete Art, and unlock the potential of your living or workspaces.

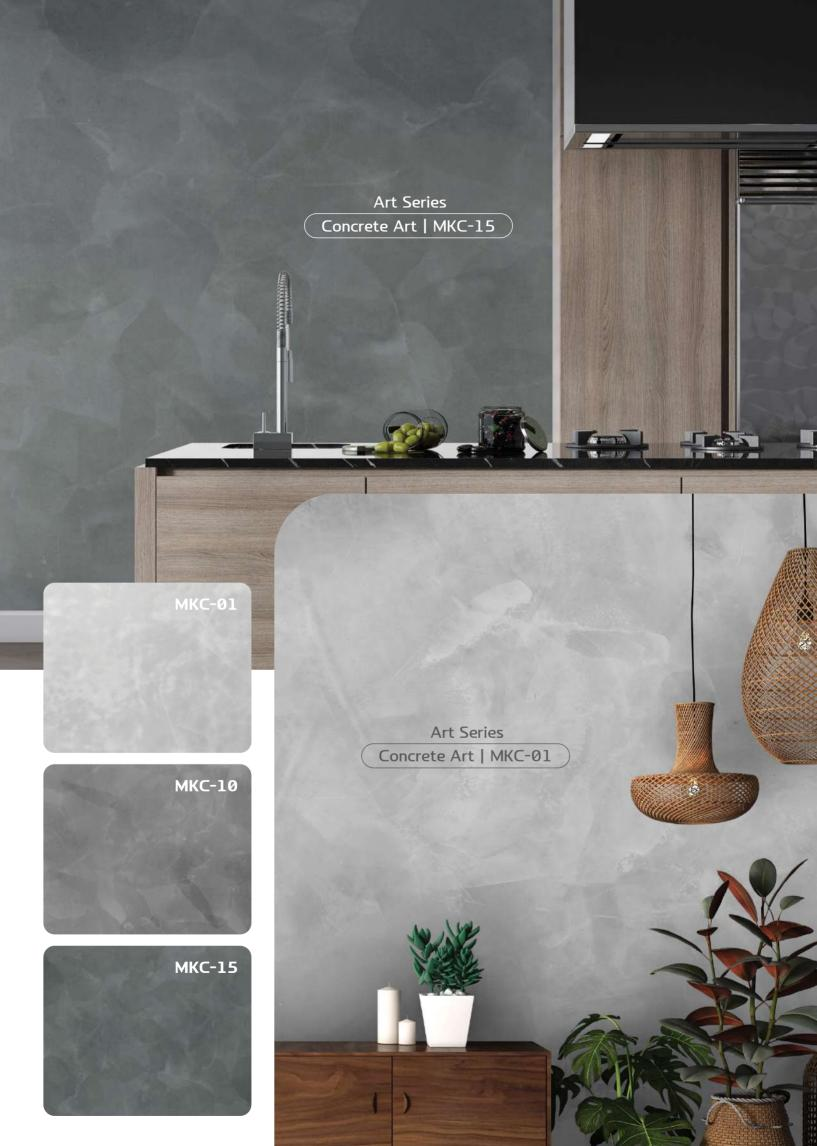
Art Series Concrete Art | MKC-03 Colors depicted are for reference only, actual shades may vary slightly from the images displayed.



Colors depicted are for









Product Features



Formulated without harmful checmicals.



Anti-fungus.
Protection against mold and mildew growth.



Suitable for both interior and exterior use.



Long-lasting. Engineered for durability.



Eco-friendly. Low VOC and odorless.



Water-resistant.



Applicable on ceiling.



Easy application.
DIY friendly.



Easy to maintain.
















Available Colors



PPLICATION TECHNIQUE



Step by step application guide. Materials and tools preparation before painting.





Ensure the substrate is dry, solid, clean and free from any dust or grease residue.





Apply 1-2 layers of primer, and let it cure



Apply first layer of texture (B) with a trowel evenly, make sure to cover the entire surface.



Apply second layer of texture (B) with a trowel, and perform random motion to create desired texture.

Continuously repeat the motion until the desired texture is achieved, ensuring it's completed before the paint dries.


Helpful Tip:

Ensure that the trowel or scraper remains free from dried paint, dirt and debris. Have a damp cloth ready to wipe away any dries paint, dirt or debris.



Apply top coat (C) with a brush or trowel.










mokaymalaysia.com









+604-611 7363 / +604-645 2873



info@mokaymalaysia.com



4L, Tingkat Kenari, Sungai Ara, 11900, Bayan Lepas, Penang, Malaysia.



* The product images in this catalog may vary slightly due to differences in lighting conditions and printing processes. We recommend examining actual product samples before making an order.